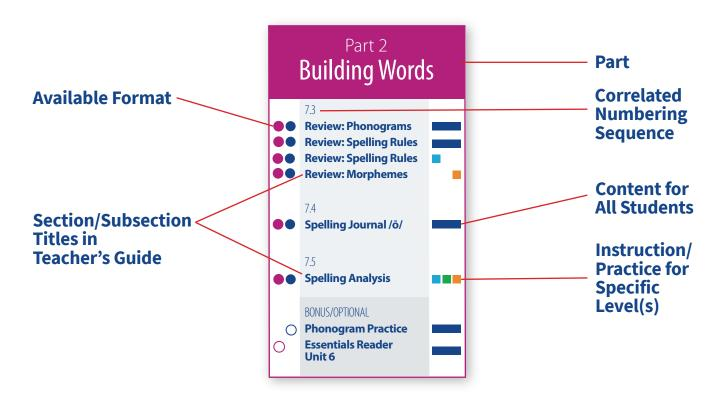
## **UNITS 8-15**



Use this guide to plan lessons with Essentials print, Essentials Online, or both in conjunction. See the legend to find activities designed for all students or divided by levels of application. Please note: Part 5 Check Your Understanding is found only in the printed materials; however, PDFs of this portion of the print curriculum are included in the online course.

FORMAT			DIFFERENTIATION / LEVELS		
	<b>Required</b>   Available in the printed materials as well as online. Users may choose to complete the content with the printed materials or online activity or both options.	All	<b>All</b>   Core content that all students using Essentials Levels A, B, or C should complete. Use the printed materials or the online activity or both.		
	<b>Required</b>   Available in the printed materials only; instructions found within the scripted lessons inside the Teacher's Guide.	A	Level A   Beginner content for students using Essentials Level A.		
	<b>Optional</b>   Available in the printed materials only; instructions found within the scripted lessons inside the Teacher's Guide.	В	<b>Level B</b>   Intermediate content for students using Essentials Level B.		
	Optional   Available in the online course only.	C	<b>Level C</b> Advanced content for students using Essentials Level C.		



UNIT 8 PABC







UNIT 9 PABC







UNIT 10 PABC





NOTES			

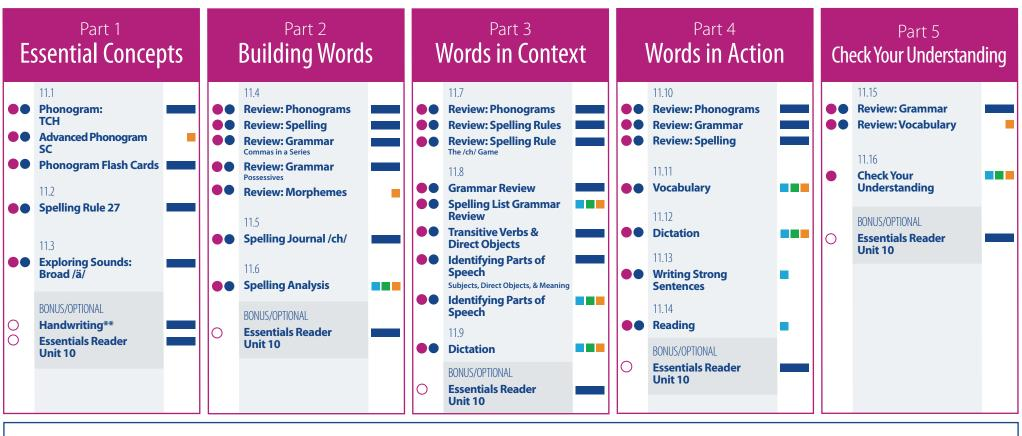


<sup>\*</sup>Individual leveled online activities

<sup>\*\*</sup>Use the Rhythm of Handwriting curriculum for optional handwriting sections.

UNIT 11 PE ABC



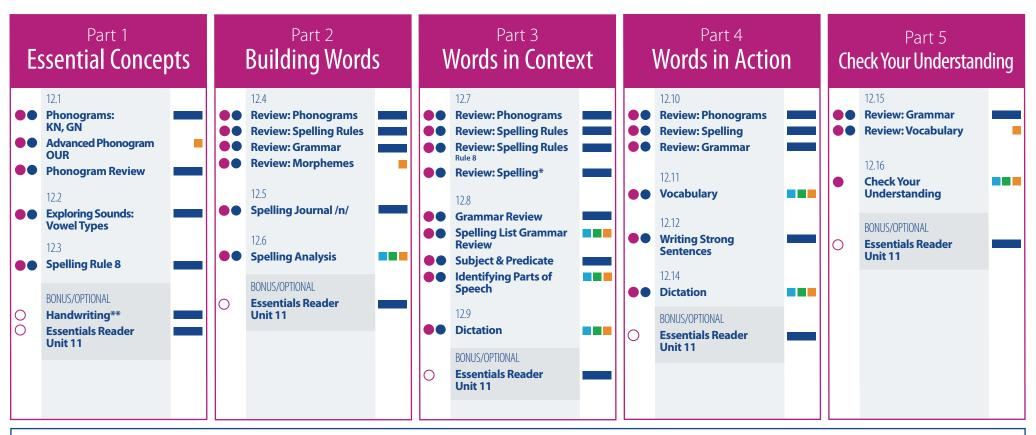


NO	



UNIT 12 PP ABC







<sup>\*</sup>Individual leveled online activities

<sup>\*\*</sup>Use the Rhythm of Handwriting curriculum for optional handwriting sections.

UNIT 13 PE ABC







UNIT 14 PP ABC













NOTES \_\_\_\_\_\_



<sup>\*</sup>Individual leveled online activities

<sup>\*\*</sup>Use the Rhythm of Handwriting curriculum for optional handwriting sections.